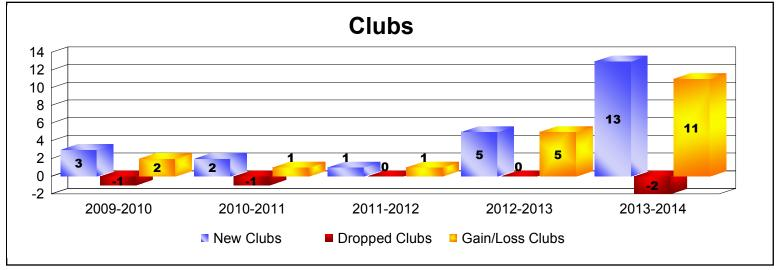
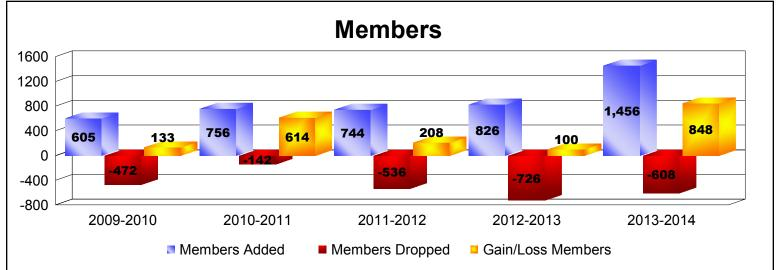
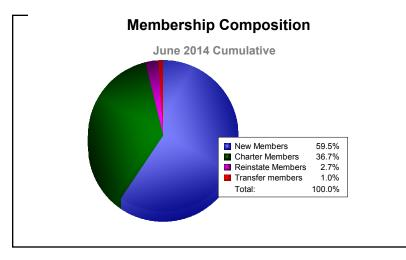
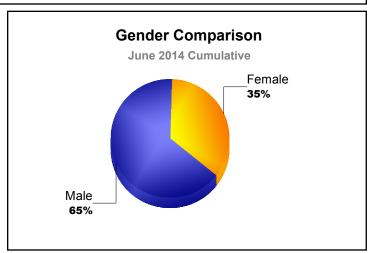
District 300A2 As of June 2014 Cumulative

Year	New Clubs	Dropped Clubs	Gain/ Loss Clubs	New Members	Charter Members	Reinstate Members	Transfer Members	Total Member Added	Total Members Dropped	Gain/ Loss Members
2009-2010	3	-1	2	427	142	27	9	605	-472	133
2010-2011	2	-1	1	591	111	42	12	756	-142	614
2011-2012	1	0	1	618	31	87	8	744	-536	208
2012-2013	5	0	5	567	163	82	14	826	-726	100
2013-2014	13	-2	11	867	534	40	15	1456	-608	848
Average	5	-1	4	614	196	56	12	877	-497	381









MBR0065 Page 1 of 1 9/2/2014 12:30:06PM